## HOLELESS

SINGLE STAGE



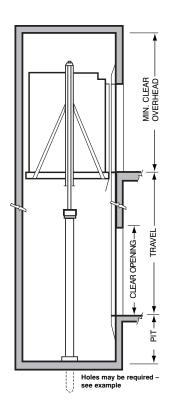
This holeless-jack system is designed to accommodate most conventional dual-entry-capable requirements in buildings up to three floors (or more under special conditions). Providing smooth, dependable performance, this series is an economical pre-engineered package available in capacities ranging from 2000-lbs. through 4000-lbs. The system incorporates our advanced hydraulic jack technology and the highest quality machinery and support components.

You can choose from a variety of architecturals that permit flexibility in coordinating with many decors and environs. Like all Canton Elevator systems, all components incorporated in this series are unequalled for efficient, reliable operation. What's more, they provide a simplified service format that helps assure the owner of low-cost maintenance over the long term.



e

This information is intended for preliminary planning. We have attempted to include the basic data that you will require in your planning efforts. For details about specific or custom installations please contact your local Canton Elevator representative, or contact us directly.



- · Pit depth 4'-0" min. is standard.
- · Min. clear overhead required (based on 8'-0" high cab):

For up to 100 FPM = 11'-10".

For 100 FPM and over = 12'-1". If available overhead clearance is less than above, cab height can be reduced accordingly to code minimum.

- · Total hoistway height required (pit floor to clear under roof) is: For up to 100 FPM: (2) x (FL to FL travel)
- + 2'-6"

For 100 FPM and over: (2) x (FL to FL travel) + 3'8".

If total hoistway height is not sufficient, (2) holes can be provided to make up required dimension. In this case, add an additional 6" to required height.

For up to 100 FPM - add 3'-0" in lieu of 2'-6". For 100 FPM and over - add 4'-2" in lieu of 3'-8".

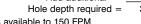
(If "open" holes are provided - jack unit sits on pad at bottom of hole - do not add additional 6".)

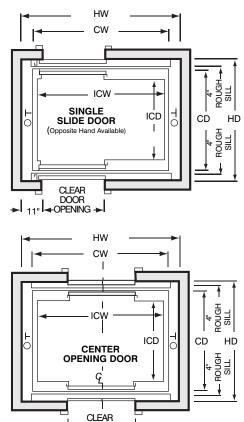
Note that clear overhead as required by code must always be maintained.

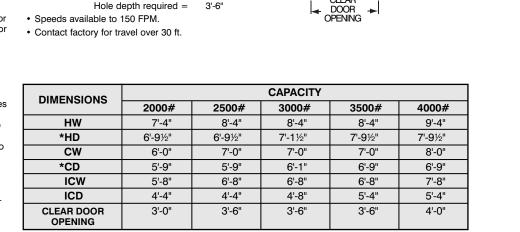
For example:

FL to FL travel of 16'-0", Speed of 125 FPM, Pit 4'-0", Overhead 13'-0" (exceeds 12'-1" required by code) Available Required Travel 16'-0" (2) Travel = (2) 16'-0" = 32'-0"

Over 100 FPM Pit 4'-0" +4'-0" O.H 13'-0" Required 36'-0' 33'-0" Available 33'-0" Holes read 3'-0" Add additional 6"







Car depth and hatch depth can be reduced by 1" if conditions require.

2000-lb. car complies with NEII recommendations for car to accommodate wheelchair. 2500-lb. and larger cars comply with NEII recommendations for car to accommodate ambulance size stretcher when equipped with single slide doors.



647 THIRD STREET N.W. • MASSILLON, OH 44647 • PH. 330-833-3600 FAX 330-833-0229

E-Mail info@CantonElevator.com VISIT OUR WEB SITE http://www.CantonElevator.com

## NOTES:

- 1. Adequate supports for rail fastenings are required at all rail bracket locations (14' maximum spacing). Concrete or block walls (or steel or concrete beams) are recommended for support. Inserts should be furnished in block or brick walls. Blocks must be filled with mortar around inserts to provide rigid support.
- 2. Pit and overhead clearances shown are in accordance to ANSI code requirements.
- 3. A pit ladder (by others) is required if pit depth exceeds 36" (Rules 106. 1d).
- 4. If holes are required: leave (2) 12" square holes in pit floor at location shown to be grouted in by others after jacks are set - or gen. contr. to provide (2) 24" diameter "open" holes of required depth, with concrete pad at bottom to support jack unit mounting plate.
- 5. Top of hatch must be vented in accordance with building codes.
- 6. A 110V outlet is required in pit.
- 7. Hoist beam to be removed by others after elevator installation, if minimum cab clearance is not available

## MACHINE ROOM

- An area 5'-6" x 7'-0" x 8'-0" high is usually adequate for single car installation, with 3'-0" wide door opening for access.
- Recommended location is adjacent to elevator hoistway at lowest landing; however, it can be remotely located - and at any level - if necessary
- Adequate heating and ventilation to meet code requirements must be provided.